General Overview

California sales tax receipts increased by 14.8% over the same quarter from last year, with Northern California reporting a 14.2% increase compared to a 15.2% increase for Southern California. Sales tax receipts for the City of Turlock increased by 12.4% over the same period. Most of the increase in the City of Turlock was in Wholesale Building Materials, Restaurants and Energy Sales. Auto Parts / Repair and Department Stores also had some gains.

CA Personal Income: Grew 4.7% in 2018 following an increase of 4.6% in 2017. U.S. Personal Income grew 4.5% in 2018 following an increase of 4.4% in 2017. California has outpaced the U.S. in annual personal income growth for the ninth consecutive year.


CA Labor Market: Unemployment remained at 4.2% in February. The U.S. Unemployment Rate dropped by 0.25 to 3.8% in February and remained at that level in March. California's Labor Force Participation Rate rose by 0.1% in February, the state's highest rate since August, 2013.

CA Housing and Interest Rate Forecast:

The California Association of Realtors forecast a modest decline in existing single-family home sales of 3.3% in 2019. The Average Interest Rate for a 30-Year Fixed Rate Mortgage is projected to rise to 5.2% in 2019, up from 4.7% in 2018 and 4.0% in 2017. The Median Home Price is projected to increase by 3.1% in 2019 to \$593,450.

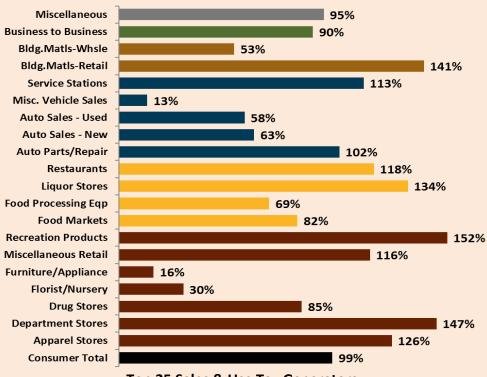
Quarterly Business Activity Performance Analysis

2018Q4 Taxable Sales \$ 310.3 million 2017Q4 Taxable Sales \$ 309.6 million Percent Change 0.2%



Turlock: 1st Quarter 2019 Sales Tax Capture & Gap Analysis Report

Percent of Potential Sales Tax: Less than 100% indicates Leakage and more than 100% indicates capture. It compares Turlock's Sales Tax Revenue to other cities throughout the Central Valley based on purchasing habits and disposable income.



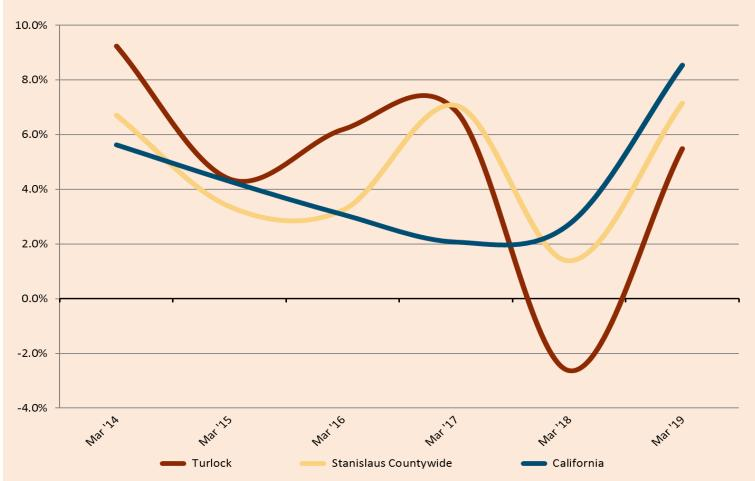
Top 25 Sales & Use Tax Generators

The list is alphabetical and is based on sales from Apr. 2018 through Mar. 2019. These twenty five businesses generate 53% of Turlock's Sales and Use Tax Revenue.

ARCO AM/PM	KOHL's	SAVE MART
AT & T MOBILITY	LOWE'S HOME CENTERS	SHELL SERVICE STATIONS
BONANDER BUICK GMC	MCDONALD'S	SMITH CHEVROLET
CHEVRON	N & S TURLOCK	TARGET STORE
COSTCO WHOLESALE	NELSON-JAMESON	TJ MAXX
GARTON TRACTOR	QUIK STOP	TURLOCK CHRYS DODGE JEEP
HOME DEPOT	ROSS STORES	VALERO SERVICE STATIONS
IND. ELECTRIC SUPPLY	SAFEWAY	WAL MART
JOE M. GOMES AND SONS		

1 of 2 MuniServices

Annualized Change in Sales Tax Cash Receipts



Sales	Tav	Rove	anua	on a	Cach	Racic
Jaies	100	7676		un a	Casii	เมตรเร

	2019Q1	2018Q1	% Change
General Retail	1,047,835	962,394	8.9%
Food Products	626,379	508,039	23.3%
Transportation	690,661	623,373	10.8%
Construction	371,493	345,373	7.6%
Business To Business	462,647	448,148	3.2%
Miscellaneous	24,548	18,186	35.0%
Gross 1%	3,223,563	2,905,513	10.9%
County Pool	484,906	393,959	23.1%
State Pool	1,826	2,506	-27.1%
County Sharing	(185,553)	(165,099)	-12.4%
Administration	(40,989)	(37,768)	-8.5%
Subtotal	260,190	193,598	-34.4%
Total Sales Tax	3,483,753	3,099,111	12.4%

Sales Tax Cash Basis Performance Stanislaus County

	% Change
Ceres	24.3%
Modesto	4.9%
Newman	12.3%
Oakdale	32.4%
Patterson	6.9%
Riverbank	8.7%
Turlock	12.4%
Waterford	13.7%-
Hughson	4.5%-
Unincorporated	17.2%
Countywide	12.0%

2 of 2 MuniServices