General Overview

California sales tax receipts increased by 7.7 over the same quarter from last year, with Northern California reporting a 7.7% increase compared to a 7.8% increase for Southern California. Sales tax receipts for the City of Turlock increased by 2.3% over the same period.


Economic Activity: Real Gross Domestic Product (GDP) increased at an annual rate of 2.6% in the third quarter of 2022. U.S. inflation decelerated slightly to 7.7% in October of 2022, while California's headline inflation was 7.5% year over year as of August of 2022. (DIR, BEA, BLS, October Finance Bulletin)

Employment: The U.S. unemployment rate increased slightly by 0.1% to 3.7% in October of 2022, now 0.2% higher than its February of 2020 pre-pandemic rate of 3.5%. California's unemployment rate increased slightly to 4.0% in October of 2022, 0.1 percentage point higher than July of 2022 rate of 3.9%. (BLS)

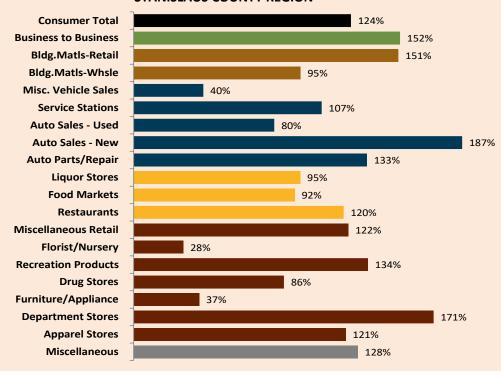
Personal Income: U.S. personal income increased by 1.7% for the third quarter of 2022, compared to same quarter previous year. Personal consumption expenditures increased by 4.2%, resulting in a 62.5% decrease in US personal savings for the third quarter of 2022, compared to same quarter previous year. (BEA)

Quarterly Business Activity Performance Analysis

2022Q3 Taxable Sales \$ 411.5 million 2021Q3 Taxable Sales \$ 417.4 million Percent Change -1.4%



3rd Quarter 2022 Sales Tax & Capture Gap Analysis Report STANISLAUS COUNTY REGION



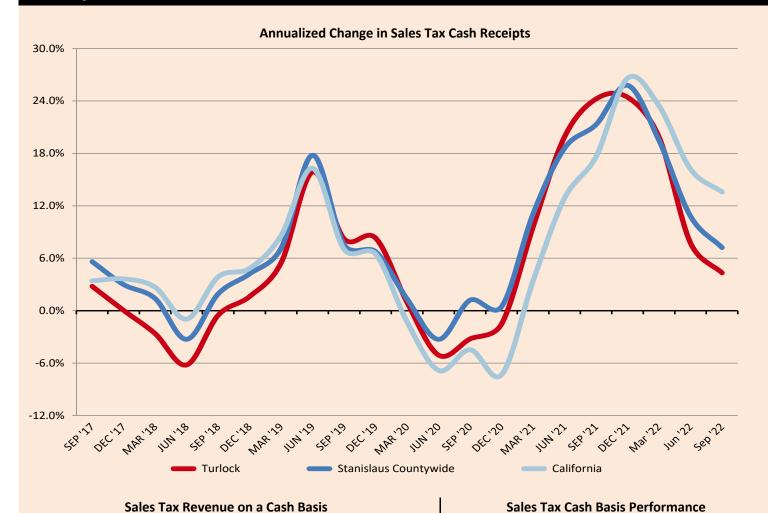
Top 25 Sales & Use Tax Generators

The list is alphabetical and is based on sales from October, 2021 through September 2022. These twenty five businesses generate 52.7% of Turlock's Sales and Use Tax Revenue.

ARCO AM/PM MINI MARTS
BONANDER PONTIAC/BUICK/GMC
CHEVRON SERVICE STATIONS
COSTCO WHOLESALE
DICK'S SPORTING GOODS
FIRE HOUSE COOPERATIVE - MMD
GARTON FORD TRACTOR
HOME DEPOT
INDEPENDENT ELECTRIC SUPPLY

JOE M.GOMES AND SONS
KOHL'S DEPARTMENT STORES
LOWE'S HOME CENTERS
MCDONALD'S RESTAURANTS
N & S TURLOCK
NELSON-JAMESON
ROSS STORES
SAFEWAY SERVICE STATIONS

SHELL SERVICE STATIONS
SMITH CHEVROLET
TARGET STORES
TJ MAXX
TURLOCK CRYSLR DDGE JEEP RAM
UNITED RENTALS
VALERO SERVICE STATIONS
WAL MART STORES



| Sales Tax Nevertue Off a Casif Dasis | | | | |
|--------------------------------------|-----------|-----------|----------|--|
| | 2022Q3 | 2021Q3 | % Change | |
| General Retail | 1,458,064 | 1,379,172 | 5.7% | |
| Food Products | 772,130 | 709,781 | 8.8% | |
| Transportation | 983,532 | 881,488 | 11.6% | |
| Construction | 322,731 | 652,678 | -50.6% | |
| Business To Business | 644,785 | 499,232 | 29.2% | |
| Miscellaneous | 48,938 | 41,845 | 17.0% | |
| Gross 1% | 4,230,181 | 4,164,197 | 1.6% | |
| | | | | |
| County Pool | 781,166 | 735,864 | 6.2% | |
| State Pool | 1,880 | (3,718) | 150.6% | |
| County Sharing | (250,661) | (244,817) | -2.4% | |
| Administration | (39,444) | (34,391) | -14.7% | |
| | | | | |
| Subtotal | 492,940 | 452,937 | 8.8% | |
| | | | | |
| Total Sales Tax | 4,723,122 | 4,617,134 | 2.3% | |
| | | | | |

| Stanislaus County | | | |
|-------------------|----------|--|--|
| | % Change | | |
| Ceres | 3.0% | | |
| Modesto | 4.7% | | |
| Newman | 12.4% | | |
| Oakdale | -0.1% | | |
| Patterson | 0.8% | | |
| Riverbank | 15.4% | | |
| Turlock | 2.3% | | |
| Waterford | 0.9% | | |
| Hughson | 20.3% | | |
| Stanislaus County | -0.5% | | |
| Countywide | 2.7% | | |
| | | | |
| | | | |
| | | | |